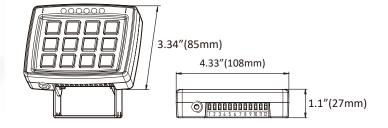


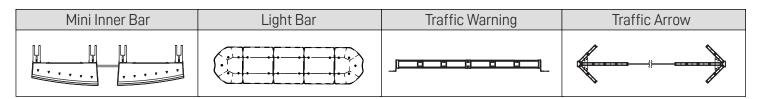


Feature

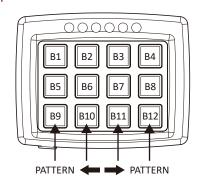
- This product can be arbitrarily matched with TWL products and functions.
- 20 selectable icon stickers to clearly label your panel.
- Size:13.9"*4.72"*0.76"(350.5X120X19.2mm)



Matching Products



Operation Instruction



Button B1, B2, B3, B4, B5, B6, B7, B8:

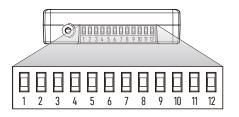
Activates CH1, CH2, CH3, CH4, CH5, CH6, CH7 or CH8 Connection respectively; Is On/Off Switch.

Button B9, B12:

Activates CH9 or CH12 Connection respectively; Is Momentary switch.

Button B10. B11:

Activate CH10 or CH11 Connection respectively; Is On/Off Switch. Displays the flash signal or traffic director signal, or directional/warning advisor.



CH1, CH2, CH3, CH4, CH5, CH6, CH7, CH8, CH9 or CH12:

These are +VDC output connections that each connect to one auxiliary device or input, up to a maximum of 0.2 Amps.

CH10, CH11:

These connect to the func..on wire of compatible products or a directional/warning advisor to display the current activity through LED indicators. They are +VDC output connections that each connect to one auxiliary device or input, up to a maximum of 0.2 Amps.

TWL

TWL TOP WARNING LIGHT TECHNOLOGY CO., LTD.